PRINCESSILUKA

RAY KEMP 34.5M

PRINCESS ILUKA



PRINCESS ILUKA MAIN SALON




PRINCESS ILUKA MAIN SALON & DINING





PRINCESS ILUKA MASTER CABIN






PRINCESS ILUKA VIP & DOUBLE CABIN












PRINCESS ILUKA FOREDECK







PRINCESS ILUKA UPPER AFT & SUNDECK

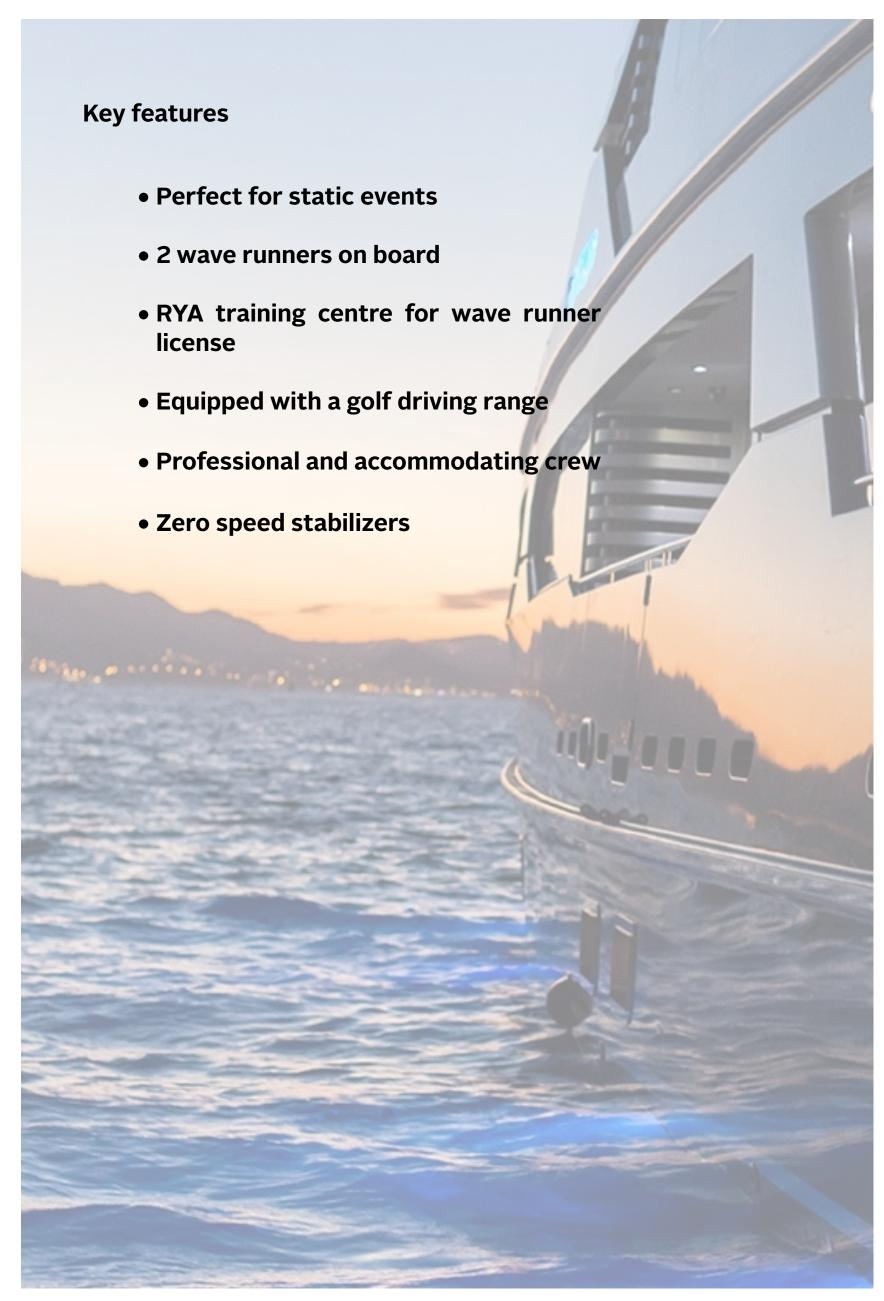




PRINCESS ILUKA PRIVACY ON THE BOW



PRINCESS ILUKA SPECIFICATIONS



Length

34.5m (113ft)

Build

1979, Ray Kemp

Refit

2009

Cruising Speed / Fuel Consumption


10 knots / 150 litres per hour

Crew

6 Crew

Guests & Accommodation

10 Guests (3 double, 2 twin, bunk bed)



Water sports

4m custom made Nauma-tec Italian inboard jet with Ski pole and full spray dodger

2 X Honda R12 waverunners

2 X kayaks

1 x floating party island

2 x stand up paddle boards

2x wakeboards

Waterskis, kneeboard, ski biscuit

2 x Scuba gear, dive compressor, power dive unit

On board dive Master (Certified divers only)

Snorkelling equipment,

Golf driving range (played from Sundeck)

Fishing tackle

Rya Training Centre for waverer licence

